# **PRODUCT & APPLICATION GUIDE**

# perma Automatic Lubrication Systems























## **Benefits of Automatic Lubrication**

- Bearing life extension
- Contamination prevention
- Safer Lubrication



#### **Product Overview**

- perma CLASSIC
- perma FUTURA perma FLEX
- perma NOVA
- perma STAR VARIO
- perma STAR VARIO BLUETOOTH®
- perma STAR CONTROL
- perma ULTRA



#### perma Installation Kits

- Gas Type Kits perma STAR VARIO Installation Kits - Introduction
- Standard Duty kits 60, 120 and 250cm<sup>3</sup>
- Heavy Duty kits 60, 120 and 250cm<sup>3</sup>
- Manifold kits
- Direct Mount and Rail Mount kits
- Standard Duty kits 500cm<sup>3</sup>
- Heavy Duty kits 500cm<sup>3</sup>
- perma ULTRA Kits



#### **Remote Installation Guidelines**

# **Common Equipment & Applications**

- Slurry pumps
- Conveyor pulley bearings
- Electric motors
- Fans



#### Accessories

Page 54

# **Fittings Cases**

Page 58

Page 4

Page 10

Page 26

Page 44

Page 46



#### Lubricants

Page 60

#### Notes

Page 62



# The Expert in Lubrication Solutions

#### perma-tec GmbH & Co. KG (Germany)

Inventing and patenting the perma CLASSIC single point lubricator in 1964, perma-tec GmbH & Co. KG is the global leader in the research, development and manufacturing of automatic lubricators. perma lubrication systems can be found in all types of industries and applications around the world. perma lubrication systems are manufactured in Germany in state-of-the-art facilities.

#### HTL perma Australia Pty Ltd

As a subsidiary of perma-tec GmbH & Co. KG, HTL perma Australia Pty Ltd has direct access to the Research & Development Centre and Engineering Group in Germany.

HTL perma Australia Pty Ltd responds to the demands of preventative maintenance programs by focusing on service, customised solutions and knowledge sharing. We understand that our products deliver maximum value when combined with robust installation systems, a practical approach to maintenance scheduling and ongoing technical support.

The information provided in this document is of a general nature only. Potential users of perma Automatic Lubricators should seek advice tailored to their particular circumstances and, for this purpose, are welcome to contact HTL perma Australia Pty Ltd on the contact number provided. HTL perma Australia Pty Ltd is not liable for any costs, losses or damages, whether direct or indirect, arising from any reliance upon this document. Details relating to product designs and specifications may be subject change without prior notice.

# Benefits of Automatic Lubrication

Bearing life extension



#### Introduction



To be competitive, manufacturing, mineral processing and mining operations must maximise production output while minimising long term operating costs. A key component to achieving this is the implementation of preventative maintenance strategies which extend equipment service life and minimise the downtime required for maintenance, repair and overhaul. Success in this area reduces the total cost of ownership of production assets and ultimately improves business performance.

Cost and downtime due to premature wear is significant. For grease lubricated bearings, well considered lubrication strategies have a dramatic affect on extending bearing service life and therefore reducing costs and improving equipment reliability. The chart opposite provides estimates of the causes of premature bearing failures. Poor lubrication practices and contamination are the major causes.

In recognition of this, industry leading businesses invest in automatic lubrication systems for the purpose of bearing relubrication and contaminant exclusion because they deliver superior reliability results compared to manual lubrication.

Source: Statistical data for causes of failure varies depending on the source. It is generally accepted that more than half of premature bearing failures are lubrication or contamination related.

This data is from the Noria Corporation's "Machinery Lubrication" magazine, 4/2012.





#### Benefits of short lubrication intervals

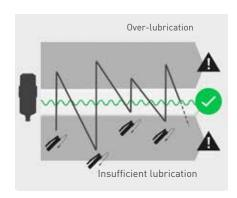


Bearing lubrication must fulfill the need to maintain sufficient fresh grease around the working components of bearings as they rotate. Insufficient or infrequent lubrication leads to the deterioration of lubrication conditions, lubricant starvation and premature wear. For high speed bearings, the rapid supply of large amounts of grease can cause over-lubrication which leads to degradation of grease condition and in some servere cases may result in bearing failure.

The longest bearing service life is achieved when grease is added in small amounts at short time intervals. When implemented correctly, this regime of grease delivery maintains a steady-state of lubrication protection where over-lubrication and lubricant starvation do not occur.

Factors which act to reduce the service life of the grease include high speeds, elevated operating temperatures, vibration and high loads. When operating conditions such as these prevail, the benefits of delivering small amounts of grease at short time intervals are at their greatest.

The diagram opposite demonstrates the differences between lubrication methods which deliver small amounts of grease at short time intervals and those which deliver large amounts at extended time intervals.



#### Too much grease

- Elevated operating temperature and rapid degradation of grease for high speed bearings
- Less efficient use of fresh grease
- Potential to damage contact type seals  $\rightarrow$

#### Too little grease

- Starvation causing premature wear
- $\rightarrow$ Accelerated degradation of grease
- Increased risk for contamination entry  $\rightarrow$

# Benefits of Automatic Lubrication

Contamination prevention



# Preventing contamination in harsh operating environments



When solid or liquid contaminants enter a bearing they cause accelerated wear and the early onset of fatigue. For solid contaminants the rate of wear increases with the size, concentration and hardness of contaminants. Smaller particles lead to abrasive wear whilst larger particles can cause indentation of bearing raceways which later become sites of fatigue related wear. Greasing practices which prevent the ingress of contaminants provide long term financial return by means of longer bearing service life and reduced downtime.

Strategies for preventing contamination vary depending on bearing housing and seal configurations. For bearings with free-purging labyrinth or taconite seals, contamination prevention is achieved by delivering a consistent purge of clean grease through the seals. In simple terms, if clean grease is purging out of the seal, contaminants, whether they be solid or liquid, are prevented from entering the bearing.

Bearings which operate in harsh environments, including high humidity and high levels of liquid or solid contaminants, demand the strictest attention to regular seal purging. Under such conditions automatic purging of seals provides the greatest benefits.

# Strategies to prevent contaminant entry to bearings



#### Slurry pump seal purging

Automatic purging of labyrinth seals provides constant protection against ingress of solids and liquids. For pumps where the wet-end seal is subjected to water spray a higher rate of automatic purging is commonly applied to compensate for the elevated rate of grease washout.



#### Conveyor pulley bearing relubrication & seal purging

Automatic purging of taconite or labyrinth type seals provides constant protection against the ingress of contaminants. For the example shown bearing relubrication is provided by a separate automatic lubricator.



#### Conveyor pulley bearing seal purging (hybrid solution)

Automatic purging of taconite or labyrinth type seals provides constant protection against the ingress of contaminants. Meanwhile, for this solution, bearing relubrication is provided manually on a period maintenance cycle. This type of hybrid system can provide a practical balance between automatic and manual greasing for large pulley bearings.



# Benefits of Automatic Lubrication

Workplace safety improvements



# Workplace safety and efficiency improvements



Automatic lubrication systems are maintenance tools which make a positive contribution to work place safety and efficiency. This is particularly the case for large operations in hot climates where the physical demands of performing regular manual greasing increase the risk of fatigue and heat exhaustion compared to automatic alternatives.

The implementation of automatic lubrication systems does not mean that the frequency of equipment inspections should be reduced. Automatic systems save time which can be invested into other tasks such as mechanical inspections, condition monitoring data collection and oil cleanliness management activities such a filtration and clarification.

# Strategies to improve safety and efficiency



Strategy 1 - Remote mount lubricators for large electric motors, fans and pumps at safe and easy to reach locations.

Safety - Improve safety via the remote installation of lubricators at safe to access locations.

Efficiency - Save time which would otherwise be required to locate and use safety

Example - Direct mounting of lubricators to the fan bearings shown would require personnel to climb onto the fan structure or use a safety step for lubricator inspection and servicing. The remote mounting solution allows lubricators to be safely handled from ground level.



Strategy 2 - Automatically lubricate equipment which would otherwise require working at heights or confined space permits.

Safety - Improve safety by reducing the need to perform work at heights or within confined spaces.

Efficiency - Save time which would otherwise be required during shuts for permits, isolations, equipment preparation and other time consuming requirements.

Example - The perma STAR VARIO lubricator shown is lubricating the bearing of a gravity take-up pulley on a conveyor via a 5 meter long remote grease line.



Strategy 3 - Remote mount lubricators used for conveyor pulley bearings which are located behind cages and avoid unnecessary manual handling of cages.

**Safety –** Improve safety by avoiding the need to lift and handle cages and guards.

**Efficiency** – Save time which would otherwise be required during shuts for permits, isolations, cage removal and cage reinstatement.

Example - The perma STAR VARIO lubricators shown are delivering grease to the bearing relubrication point and seal purge point of a conveyor pulley bearing.



# perma CLASSIC

Simple, robust, reliable







By tightening the activating screw the gas generator drops into the electrolyte fluid where it starts an electrochemical reaction that generates gas. The accumulation of gas forces the piston forward in a controlled manner, gradually expelling the lubricant under pressure. The lubricant is continuously injected into the lubrication point. The lubricant cartridge is empty when the piston has reached then end of its allowable travel and becomes visible at the end of the clear cone.

The lubrication period is indicated by colour-coded activator screws (type 1, type 3, type 6, or type 12) and the average ambient temperature.













perma Classic is a single-point lubricator which is suited to a broad range of bearing and chain applications. perma Classic is particularly well suited to low to medium speed bearings in harsh operating environments. For example, the steel body and flexible base make the perma Classic ideal for conveyor pulley bearing lubrication in arduous operating environments such as can be found in the quarry industry.







#### **Product characteristics**



Colour coded activation system

Settings: 1, 3, 6 or 12 months



Robust metal body

Impact resistant flexible end cone



Pressure build-up to 4 bar allows remote mounting with lines up to 1 meter\*

## **Benefits**

- Simple and low cost to implement a no-fuss solution
- Colour coded system to identify time setting which connot be tampered with or altered once activated
- Quick start technology which reduces the dealy time between activation and the delivery of first grease
- → Metal body can withstand knocks and impacts to provide reliable lubrication under the harshest conditions
- → End cone can be flexed approximately 45 degrees and will recover to its original position without damage
- → Additional accessories for lubricator protection is not required
- Provides options for simple remote mounting
- Can be installed on any angle and is fully dust proof and water proof
- \* This is a guide. Limits depend on variables such as line ID, grease type, temperature and the resistance of the lubrication point itself. Extending line lengths delays the delivery of first grease to the lubrication point. Excessive lengths may prevent lubricant delivery altogether.

#### Technical data

Housing

Metal

Drive

Gas generating unit

Discharge period at +20 °C with SF01

1, 3, 6 or 12 months

Lubricant volume


120 cm<sup>3</sup>

Operating temperature

0 °C to +40 °C

Remote installations\*

1 meter of 3/8" ID line (grease)



1) User friendly citric acid.

### Discharge period in months



Refer to the product Safety Data Sheet for further details on contents. The SDS can be downloaded from www.perma.com.au

<sup>\*\*</sup> Grease discharge rates are temperature dependent. Rates shown are for an average temperature of 20°C.

# perma FUTURA

For high corrosion, high humidity and high contamination environments







By tightening the activating screw the gas generator drops into the electrolyte fluid where it starts an electrochemical reaction that generates gas. The accumulation of gas forces the piston forward in a controlled manner, gradually expelling the lubricant under pressure. The lubricant is continuously injected into the lubrication point. The progression of the piston can be observed through the transparent body of the lubricator.

The lubrication period is indicated by colour-coded activator screws (type 1, type 3, type 6, or type 12) and the average ambient temperature.













perma Futura is a single-point lubricator which is suited to a range of rolling element and plane bearing applications. perma Futura is particularly well suited to low to medium speed bearings in wet operating environments. The transparent body of the perma Futura allows inspection of the piston position while the integrated support flange provides protection against damage in the event of accidental impacts.







#### **Product characteristics**



Colour coded activation system

Settings: 1, 3, 6 or 12 months



Transparent body

Impact resistant integrated support flange



Pressure build-up to 4 bar allows remote mounting with lines up to 1 meter\*

## **Benefits**

- Simple and low cost to implement a no-fuss solution
- Colour coded system to identify time setting which connot be tampered with or altered once activated
- Quick start technology which reduces the dealy time between activation and the delivery of first grease
- → Transparent lubricator body is perfectly clear allowing the position of the lubricant piston to be easily inspected
- Integrated support flange is reinforced with glass and rubber fibres to provide strength while reducing brittleness
- → Additional accessories for lubricator protection are not required
- → Provides simple options for remote mounting including beam and cage attachment options
- Can be installed on any angle and is fully dust proof, corrosion proof and water proof
- \* This is a guide. Limits depend on variables such as line ID, grease type, temperature and the resistance of the lubrication point itself. Extending line lengths delays the delivery of first grease to the lubrication point. Excessive lengths may prevent lubricant delivery altogether.

#### Technical data

Housing

Transparent plastic

Gas generating unit

Discharge period at +20 °C with SF01

1, 3, 6 or 12 months

Lubricant volume


120 cm<sup>3</sup>

Operating temperature

0°C to +40°C

Remote installations\*

1 meter of 3/8" ID line (grease)



1) User friendly citric acid.

### Discharge period in months



Refer to the product Safety Data Sheet for further details on contents. The SDS can be downloaded from www.perma.com.au

<sup>\*\*</sup> Grease discharge rates are temperature dependent. Rates shown are for an average temperature of 20°C.

# perma FLEX

Intrinsically safe, single part unit with dial type setting











The automatic lubrication system perma FLEX is available in two convenient sizes (60 cm³ / 125 cm³).

It can be used for inside or outside applications at temperatures ranging from -20 °C to +60 °C. Discharge period setting is flexible and can be adjusted from 1 to 12 months using the dial on top of the lubricator.

perma FLEX comes fully assembled and ready-to-use. Simply turn the dial to the desired discharge period and the system is activated. The electronically controlled chemical reaction will build up the pressure that is necessary to continually supply the lubrication point with fresh lubricant.













perma FLEX is suited to a broad range of rolling element and plane bearing applications and can also be filled with oil for the purpose of chain lubrication. The dial activation system is simple to use and allows a single product to be used where multiple products might otherwise be required. The dial system also allows the time setting to be adjusted during operation if necessary. If required the lubricator can be turned off during extended periods of downtime. perma FLEX is IP68 rated meaning that it is dust tight and water proof.







### **Product characteristics**



Dial activation system

Settings: 1, 2, 3, ...12 months for 60 & 125 cm<sup>3</sup> sizes



Transparent body

Slimline design



Pressure build-up to 5 bar allows remote mounting with lines up to 1 meter\*

Intrinsically safe

# **Benefits**

- → Variable time setting options reduces compromise relating to selection of lubricant dispensing rates
- If required, the time setting can be altered during service and the lubricator can be stopped and started again
- Transparent lubricator body is perfectly clear allowing the position of the lubricant piston to be easily inspected
- Slimline design minimises the space required for installation
- Provides simple options for remote mounting including beam and cage attachment options
- Certified under IECEx for use in Zone 1 areas. Contact perma for further information
- \* This is a guide. Limits depend on variables such as line ID, grease type, temperature and the resistance of the lubrication point itself. Extending line lengths delays the delivery of first grease to the lubrication point. Excessive lengths may prevent lubricant delivery altogether.

#### Technical data

Housing

Transparent plastic

Gas generating unit

Discharge period at 20 °C with SF01

1, 2, 3, ..., 12 months

Lubricant volume

60 cm3 and 125 cm3

Operating temperature range

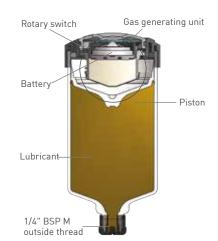
-20 °C to +60 °C

Protection class

**IP 68** 

Remote installations\*

1 meter of 3/8" ID line (grease)



## Rotary switch for discharge period setting



→ Oil-filled units with integrated oil retaining valve

Refer to the product Safety Data Sheet for further details on

The SDS can be downloaded from www.perma.com.au

# perma NOVA

For applications with high variations in temperature Intrinsically safe







perma NOVA can be used for applications that are within a temperature range of -20 °C up to +60 °C. A discharge period of 1 to 12 months can be easily programmed by pushing the selection button on the NOVA control unit.

A temperature sensor regularly measures the ambient temperature and the control unit calculates the required gas generation based on this data. This ensures a continuous and controlled discharge. perma NOVA consists of a reusable control unit, a lubricant canister and a light weight protection cover.













perma NOVA is especially well suited to the lubrication of bearings on equipment where there is considerable variation in ambient temperature or where intrinsic safety is required, such is often the case in the oil and gas industries. The re-usable Control unit contains a temperature sensor which allows the behaviour of the lubricator to automatically adjust to the operating conditions. The perma NOVA is IP65 rated meaning that it is dust tight and protected against water jets.







#### **Product characteristics**



LCD display with push button Settings: 1, 2, 3, ...12 months for 65 & 125 cm3 sizes with automatic temperature compensation



Transparent body

Slimline design



Pressure build-up to 6 bar allows remote mounting with lines up to 1 meter\*

Intrinsically safe

# **Benefits**

- → Variable time setting options reduces compromise relating to selection of lubricant dispensing rates
- Control unit constantly monitors temperature. Temperature measurements are used to alter gas generation rates in order to provide accurate lubricant dispensing across a broad range of temperatures
- Transparent lubricator body is perfectly clear allowing the position of the lubricant piston to be easily inspected
- Slimline design minimises the space required for installation
- > Provides simple options for remote mounting including beam and cage attachment options
- → Certified under IECEx and ANZEx for use in Zone 1 areas. Contact perma for further information.
- \* This is a guide. Limits depend on variables such as line ID, grease type, temperature and the resistance of the lubrication point itself. Extending line lengths delays the delivery of first grease to the lubrication point. Excessive lengths may prevent lubricant delivery altogether

#### Technical data

Housing

Transparent plastic

Gas generating unit

Discharge period at 20 °C with SF01 1, 2, 3... through to 12 months

Lubricant volume

65 cm<sup>3</sup> and 125 cm<sup>3</sup>

Operating temperature range

-20 °C to +60 °C

Protection class

**IP 65** 

Remote installations\*

1 meter of 3/8" ID line (grease)





→ Oil-filled units with integrated oil retaining valve

Refer to the product Safety Data Sheet for further details on contents. The SDS can be downloaded from www.perma.com.au

# perma STAR VARIO

Electro-mechanical, weekly and monthly time settings and four cartridge sizes







perma STAR VARIO consists of a reusable electro-mechanical drive unit and a single-use lubricant cartridge. Because the lubricator is mechanically driven the dispensing rate is independent of ambient temperature and back pressure\*. Inspection of the perma STAR VARIO is made easy via the combination of the transparent lubricant cartridge, a flashing LED alert system and an LCD display screen which communicates the status of the lubricator to maintenance personnel.

 $<sup>\</sup>hbox{^*} Total\ resistance\ to\ grease\ flow\ must\ be\ less\ than\ the\ pressure\ delivery\ capability\ of\ the\ lubricator.$ 













perma STAR VARIO is a single-point, automatic lubricator which is suited to a broad range of bearing and chain applications. perma STAR VARIO is ideal for applications which demand precise grease delivery or for operating environments which include significant temperature fluctuations. The remote installation kits for perma STAR VARIO provide practical solutions for lubricators to be installed at safe and easy to reach locations.







#### **Product characteristics**



LCD display with push button shows discharge period, LC size and operating status

Setting: Weekly or monthly and four cartridge sizes



Electromechanical, reusable drive

All around visible LED lights signal function and errors



Pressure build-up to 7.5 bar allows remote mounting with lines up to 5 meters\*

Purge function

### **Benefits**

- Simple to navigate menu with LCD display makes the system easy to set
- Broad range of setting options reduces compromise when selecting lubricant dispensing rates and provides greater flexibility for service planning
- System can be turned off for extended equipment shut downs
- > Precise lubricant dispensing which is independent of temperature and back pressure\*
- Simple to inspect via the combination of the flashing LED system, LCD display and transparent lubricant cartridge
- > Extensive options for remote mounting lubricators at safe to access locations
- Remote mounting reduces the dependence on time during maintenance shutdowns for lubricator servicing and reduces the requirement to perform time consuming equipment isolations

#### Technical data

STAR VARIO battery pack 4.5 V

Discharge period

1, 2 ....12 months for 60, 120 & 250cm<sup>3</sup>

1, 2 .... 6 months for 500cm<sup>3</sup>

1, 2 .... 26 weeks for all sizes

Lubricant volume

60cm3, 120cm3, 250cm3 or 500cm3

Operating temperatures

-20°C to +60°C

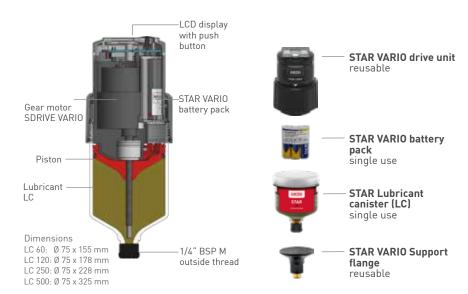
Protection class

**IP 65** 

Standard & special lubricants

Oil / Grease up to NLGI2

Remote installations 5 meters of 3/8" ID line (grease)



<sup>\*</sup> Total resistance to grease flow must be less than the pressure delivery capability of the lubricator

# perma STAR VARIO BLUETOOTH®

Electro-mechanical, weekly and monthly time setting options, four cartridge sizes and Bluetooth®









perma STAR VARIO BLUETOOTH® combines all of the performance features of the perma STAR VARIO and the new features of Bluetooth® connectivity and a backlit display. The remote installation options provide opportunities to improve workplace safety by installing the systems at a safe and easy to access locations. Use of the system is simple and intuitive with programming via the set button or the perma CONNECT APP.

The operational status of the system is communicated in a variety of convenient ways. Users of the system can view the status via the Bluetooth® feature using the perma CONNECT APP. Alternatively, without using the App, the combination of the back-lit display and the bright red and green signal lights provide immediate confirmation of the system status.













perma STAR VARIO BLUETOOTH® is a single-point, automatic lubricator which is suited to a broad range of bearing and chain applications where wireless connection for system status confirmation and control is required, perma STAR VARIO BLUET00TH® is ideal for equipment which is difficult or time consuming to access for the purpose of lubricator inspection.







# **Product characteristics**



LCD display with push button shows discharge period, LC size and operating status

Setting: Weekly or monthly and four cartridge sizes



Bluetooth® function

Simple operation via the perma CONNECT APP

Backlit display



Pressure build-up to 7.5 bar allows remote mounting with lines up to 5 meters\*

Purge function

#### **Benefits**

- > Simple to navigate menu with LCD display makes the system easy to set
- Broad range of setting options reduces compromise when selecting lubricant dispensing rates and provides greater flexibility for service planning
- System can be turned off for extended equipment shut downs
- Bluetooth® function
- Remote configuration, control operational status confirmation
- Increased workplace safety
- Function monitoring in real time
- > Extensive options for remote mounting lubricators at safe to access locations
- Remote mounting reduces the dependence on time during maintenance shutdowns for lubricator servicing and reduces the requirement to perform time consuming equipment isolations

#### Technical data

STAR VARIO battery pack 4.5 V

Discharge period

1, 2 ....12 months for 60, 120 & 250cm<sup>3</sup>

1, 2 .... 6 months for 500cm<sup>3</sup>

1, 2 .... 26 weeks for all sizes

Lubricant volume

60cm3, 120cm3, 250cm3 or 500cm3

Operating temperatures

-20°C to +60°C

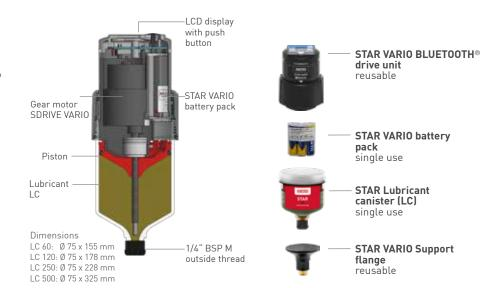
Protection class

**IP 65** 

Standard & special lubricants

Oil / Grease up to NLGI2

Remote installations 5 meters of 3/8" ID line (grease)



<sup>\*</sup> Total resistance to grease flow must be less than the pressure delivery capability of the lubricator

# perma STAR CONTROL

PLC / machine controlled lubricant delivery



Similar to the perma STAR VARIO, the perma STAR CONTROL delivers precise amounts of lubricant and its operation is temperature independent. The unique feature of the perma STAR CONTROL is its connection to machine control. This feature makes the perma STAR CONTROL ideally suited to equipment where re-lubrication is to take place only when the machine is in operation, for critical equipment which has low utilisation or for standby equipment.

The perma STAR CONTROL consists of an electromechanical drive and a lubricant canister with 60, 120, 250 or 500cm<sup>3</sup> of lubricant. The perma STAR CONTROL has two operating modes: TIME and IMPULSE.













perma STAR CONTROL is a PLC controlled single-point, automatic lubricator which is suited to a range of bearing and chain applications. There are two modes of operation which are available via the SET button controlled menu – TIME and IMPULSE. For IMPULSE version mode the lubricator discharges a set volume of lubricant as soon as voltage is applied. Before it will discharge again, voltage must be interrupted for at least 5 seconds and then reapplied. Meanwhile TIME mode dispenses lubricant at a set rate of cm<sup>3</sup> per 100 hours of machine operation, stopping and starting at preset intervals.







### **Product characteristics**



LCD display with push button shows discharge period, LC size and operating status Machine controlled: LED indicator lights (green and red) and operating status



Electromechanical, reusable drive

LCD dispaly and single set button menu interface



Pressure build-up to 6 bar allows remote mounting with lines up to 5 meters\*

Purge function

#### **Benefits**

- → Cable connection allows control of lubricant dispensing and the capability to provide operational status details of the lubrication system via PLC interface
- → LED lights provide indication of lubrication system operational status in areas of poor light
- Simple handling and programming via intuitive menu
- Broad range of setting options for both TIME and IMPULSE modes
- LCD display provides immediate confirmation of lubrication system operational status
- ightarrow Extensive options for remote mounting lubricators at safe to access locations
- Remote mounting reduces the dependence on time during maintenance shutdowns for lubricator servicing and reduces the requirement to perform time consuming equipment isolations

#### Technical data

Power supply

**Electromechanical function** external voltage: 9-30 V DC, Imax 0.5 A

Discharge period

Timed (TIME mode) Pulse (IMPULSE mode)

Lubricant volume

60cm3, 120cm3, 250cm3 or 500cm3

Operating temperatures

-10°C to +60°C

Protection class

**IP 65** 

Standard & special lubricants

Oil / Grease up to NLGI2

Remote installations

5 meters of 3/8" ID line (grease)



# perma ULTRA

Bluetooth® enabled and cartridge sizes up to 1000cm³











perma ULTRA is a Bluetooth® enabled automatic lubrication system with cartridge sizes of 500 and 1000 cm³, pressure build-up to 50 bar and options of weekly and monthly time settings. The large range of remote installation kits for perma ULTRA provide opportunities to improve workplace safety.

Operation of the system is simple and intuitive with programming via the set button or the perma CONNECT APP. The operational status of the system is communicated in a variety of convenient ways. Users can view the operational status via the perma CONNECT APP or they can directly inspect the display screen and LED lights on the drive unit.













perma ULTRA can be used on equipment which demands high lubrication rates and long grease lines. For conveyors, the high-pressure capability of the perma ULTRA is of particular benefit for gravity take-up pulley bearings where very long grease lines are often in use. For equipment such as shuttle and tripper conveyor pulley bearings, which can only be safely accessed during shutdowns, the Bluetooth® feature allows safe lubricator monitoring while equipment is online.







# **Product characteristics**



Bluetooth function

Simple operation via the perma CONNECT APP



Pressure generation up to 50 bar Remote installation options Microchipped cartridges



LCD display with backlight and operation via SET button Setting:

1, 2, 3 ... 12 months

1, 2, 3 ... 26 weeks

# **Benefits**

- Bluetooth function as standard
- Remote configuration, control and maintenance
- Increased work safety
- Function monitoring in real time
- → Advantages due to the high pressure build-up, e.g. for applications where lines are required
- Universal use at both low and high temperatures
- → Installation outside hazardous areas at accessible locations to improve work safety
- → Microchip communicates cartridge size and keeps record of lubricant type and volume remaining
- → Simple, self-explanatory operation
- → Extended maintenance intervals due to a large selection of different dispensing times
- Broad range of time settings reduces the need for lubrication rate compromise

#### Technical data

Drive

#### Electromechanical

Discharge period

1, 2, 3 ... 12 months/ 1, 2, 3 ... 26 weeks

Lubricant volume

500 cm3 or 1000 cm3

Bluetooth Range

Up to 30 m\*

Operating temperature

-20 °C to +60 °C

Pressure build up


Up to 50 bar

Protection class

**IP 67** 

Lubricants

Grease up to NLGI2





<sup>\*</sup>Actual distance depends on a range of factors including device type and interferences between the device and lubricator.

# Installation Kits

# Gas Type Lubricators



Quality installations are essential to the implementation of lubrication programs which will stand the test of time. Care taken to "get it right" during implementation will ensure long-term lubricator reliability and sets the foundation for a robust maintenance solution.

Used for convenient

additions of supplementary

grease, line purging and

grease blockage clearing.

Elbow fittings are full bore with

1/4" BSP threads.

Quality Duffield brand

push-lock type swivel

hose ends.

manufactured in Germany.

Supplied with 3/8" internal

diameter and easy to use

clamps.

Compact stainless steel

can be easily attached to

square cage mesh using a

hook attachment design or

to beam sections using beam

brackets are available which

#### Introduction

Direct mounting of gas type lubricators is preferred as this presents maximum grease pressure to the lubrication point. However, where safe access requirements dictate that lubricators be remote mounted the 1 and 2 point kits detailed below provide simple and robust installation options.

# What is included in installation kits for gas type lubricators?

The list below summarises the components included in remote installation kits for gas type lubricators. Meanwhile, the images opposite provide diagrammatic examples of the components – the examples shown are for K1CHS50 and K130S50.

- Stainless steel bracket
- Manual purge points (one per point)
- Grease line (2 meters per point)
- Push lock, swivel hose ends with adaptor to 1/4" BSP male (2 per point)
- Spiral wrap (0.5 meter per kit)
- Adaptors 1/4" BSP female to 1/4" BSP male (one per point)
- Reducers 1/4" BSP female to 1/8" BSP male (one per point)
- Elbows 90°C full bore 1/4" BSP (one per point)

# Kit options



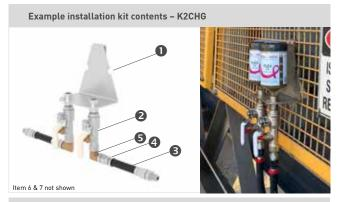
В	Bill of Materials			
1	1 x 1 point bracket	5	1 x 90 degree elbow	
2	1 x 30mm S/S beam clamp	6	1 x 1/4" BSPF-1/8"BSPM reducer	
3	1 x manual purge kit	7	1 x 1/4" BSPF -1/4"BSPM extension	
4	2 x Female swivel hose ends	8	1m of 3/8" ID grease line	



В	Bill of Materials		
1	1 x 2 point bracket	5	2 x 90 degree elbows
2	2 x 30mm S/S beam clamps	6	2 x 1/4" BSPF-1/8"BSPM reducers
3	2 x manual purge kits	7	2 x 1/4" BSPF -1/4"BSPM extensions
4	4 x Female swivel hose ends	8	2m of 3/8" ID grease line



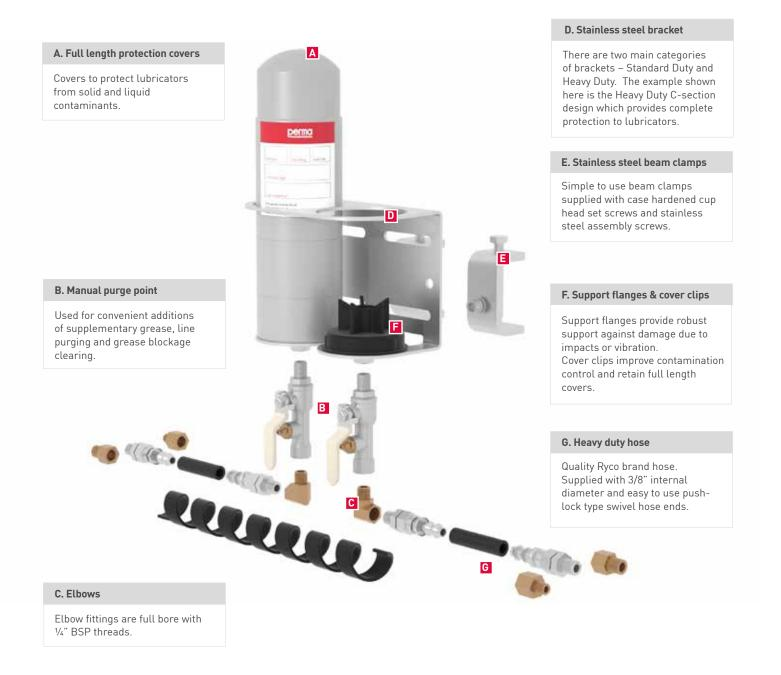
Bill of Materials			
1	1 x 1 point cage bracket	5	1 x 90 degree elbow
2	1 x Manual purge kit	6	1 x 1/4" BSPF-1/8"BSPM reducer
3	1m of 3/8" ID grease line	7	1 x 1/4" BSPF -1/4"BSPM extension
4	2 x Female swivel hose ends		



В	ill of Materials		
1	1 x 2 point cage bracket	5	2 x 90 degree elbows
2	2 x Manual purge kits	6	2 x 1/4" BSPF-1/8"BSPM reducers
3	2m of 3/8" ID grease line	7	2 x 1/4" BSPF -1/4"BSPM extensions
4	4 x Female swivel hose ends		

# perma STAR VARIO Installation Kits\*

Introduction



Remote installation kits are designed to be installed with maximum efficiency. Kit brackets and covers have been designed to provide suitable protection to the lubricator against accidental damage and contamination build-up. Grease line type and fittings have been carefully selected to minimise resistance to grease flow.

\* All perma STAR VARIO installation kits are compatible with perma STAR VARIO BLUETOOTH® and perma STAR CONTROL lubricators.

#### Introduction

A comprehensive range of remote installation kits is available for the perma STAR VARIO. Available in 1, 2, 3 and 4 point configurations, the kits are designed to be simple to implement and to provide long term durability.

The brackets included in the kits are fabricated from stainless steel and are secured to beam sections, cage mesh or round rails using simple attachment methods. Installations can be completed quickly, without the need for power tools or hot work.

# What is included in installation kits for perma STAR VARIO?

The list below summarise the components included in perma STAR VARIO remote installation kits. Meanwhile, the image opposite provides an diagrammatic example of the components – the example shown has the part number K265C.

- Stainless steel bracket
- Attachment option (beam clamps, cage hooks or U-bolts)
- Manual purge points (one per point)
- Lubricator support flanges (one per point)
- Full length covers (one per point)
- Grease line (2 meters per point)

- Push lock, swivel hose ends with adaptor to 1/4" BSP male (2 per point)
- Spiral wrap (0.5 meter per kit)
- Adaptors 1/4" BSP female to 1/4" BSP male (one per point)
- Reducers 1/4" BSP female to 1/8" BSP male (one per point)
- Elbows 90°C full bore 1/4" BSP (one per point)

# Bracket types - Standard Duty & Heavy Duty

There are two main categories of brackets: Standard Duty and Heavy Duty. Both categories include stainless steel construction, 1/4" BSP female sockets and laser cut profiles to minimise contamination build-up. Heavy Duty brackets also feature a C-section design which provides a robust holding system for the lubricator covers.

The C-section design is especially suited to installations which are to be subjected to water wash down, as would be anticipated for applications such as slurry pumps in coal preparation plants. This design also provides greater mounting flexibility due to the 4-slot design of the bracket mounting face.



with high levels of contaminants



## Custom designs

Brackets and installation kits can be customised to meet the specific needs of different equipment configurations, lubrication strategies and mounting requirements. Customised solutions include manifold brackets, customised brackets to suit specific equipment or mounting needs, inclusion of pre-assembled & pre-filled grease lines and the inclusion of specific fittings.

#### Manifold design example

For applications where higher grease rates are required or when the rationalisation of lubricator time settings is important.

Example: K230J



# perma STAR VARIO Installation Kits\*

Standard Duty - 60, 120 and 250cm³



Standard Duty installation kits are highly versatile and can be adapted for attachment to beam sections or square mesh safety cages. The brackets included in Standard Duty kits are fabricated in Australia from stainless steel.

Standard Duty kits include lubricator covers and manual purge kits for each lubrication point along with a range of commonly required fittings, push-lock swivel hose ends and high quality Ryco brand hose with 3/8" internal diameter.

\* All perma STAR VARIO installation kits are compatible with perma STAR VARIO BLUETOOTH® and perma STAR CONTROL lubricators.

# **Standard Duty Beam Mount**

The range of Standard Duty kits with beam clamps includes options for 1, 2, 3 or 4 points. Beam clamp options include 30mm and 65mm sizes, as indicated by the 3rd and 4th digits of the product part number – 30 for 30mm clamps and 65 for 65mm clamps.









Bill of Materials				
1	1 x 2 point standard duty bracket	6	4m of 3/8" ID grease line	
2	2 x 30mm S/S beam clamps	7	4 x female swivel hose ends	
3	2 x lubricator support flanges	8	2 x 90 degree elbows	
4	2 x full length covers	9	2 x 1/4" BSPF-1/8"BSPM reducers	
5	2 x manual purge kits	10	2 x 1/4" BSPF -1/4" BSPM extension	

# **Standard Duty Cage Mount**

The range of Standard Duty installation kits with cage hooks are suited to square cage down to a mesh size of 25 x 25mm. Installation kits are available for 1, 2, 3 or 4 points as summarised below. CH as the 3rd and 4th digits of the product part number indicates the inclusion of cage hook.











В	ill of Materials			
1	1 x 2 point standard duty cage bracket	6	4 x Female swivel hose ends	
2	2 x Lubricator support flanges	7	2 x 90 degree elbows	
3	2 x full length covers	8	2 x 1/4" BSPF-1/8"BSPM reducers	
4	2 x Manual purge kits	9	2 x 1/4" BSPF -1/4"BSPM extension	
5	4m of 3/8" ID grease line			

# perma STAR VARIO Installation Kits\*

Heavy Duty - 60, 120 and 250cm<sup>3</sup>



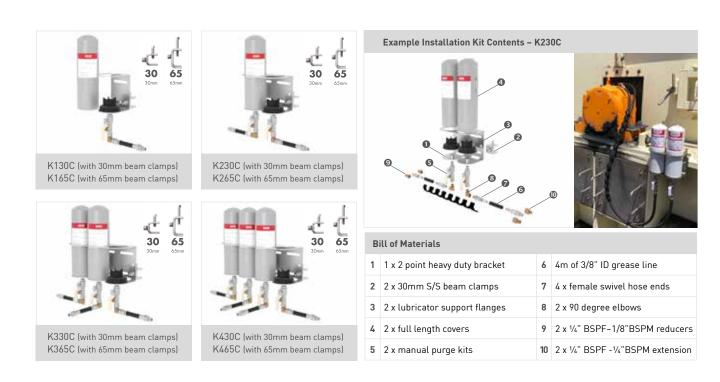
Heavy Duty installation kits have been specifically designed for use in operational areas which are subject to regular wash down and water impact, such as the conditions found in coal handling preparation plants. The installation kits are highly versatile and can be adapted for attachment to beam sections and square mesh safety cages. The bracket systems included in Heavy Duty installation kits are fabricated in Australia from stainless steel.

Heavy Duty installation kits include lubricator covers and manual purge kits for each lubrication point along with a range of commonly required fittings, push-lock swivel hose ends and high quality Ryco brand hose with 3/8" internal diameter.

\* All perma STAR VARIO installation kits are compatible with perma STAR VARIO BLUETOOTH® and perma STAR CONTROL lubricators.

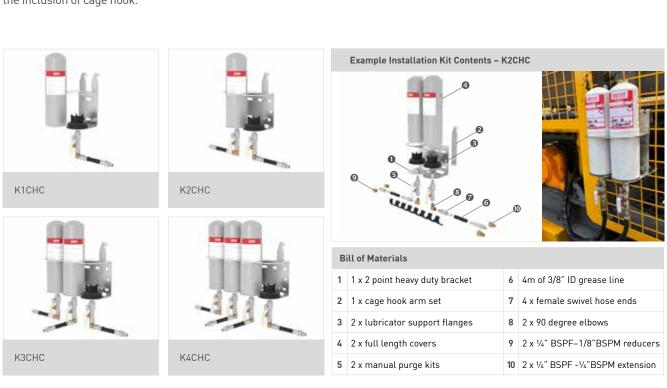
## **Heavy Duty Beam Mount**

The range of Heavy Duty kits with beam clamps includes options for 1, 2, 3 or 4 points. Beam clamp options include 30mm and 65mm sizes, as indicated by the 3rd and 4th digits of the product part number - 30 for 30mm clamps and 65 for 65mm clamps.



# **Heavy Duty Cage Mount**

The range of Heavy Duty installation kits with cage hooks are suited to square cage down to a mesh size of 25 x 25mm. Installation kits are available for 1, 2, 3 or 4 points as summarised below. CH as the 3rd and 4th digits of the product part number indicates the inclusion of cage hook.



# perma STAR VARIO Installation Kits\*

Manifold kits



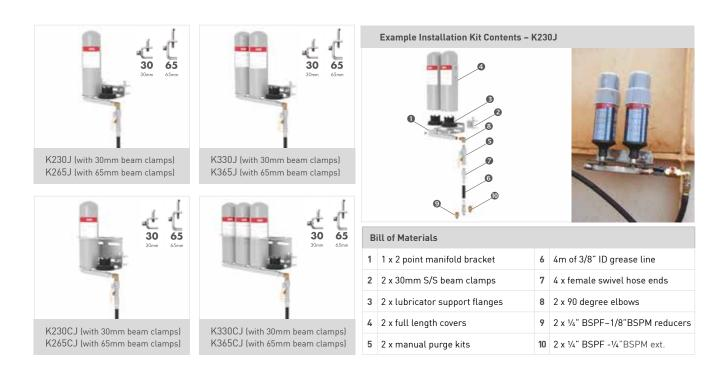
Installation kits which incorporate two and three point manifolds are available with combinations of standard duty and heavy duty bracket designs, plus the option of beam or cage mount. Manifold installation kits should be considered for use where an elevated grease dispensing rate is required or where a particular service period is to be targeted.

For example, if a lubrication point requires a grease application rate equivalent to a 1 month setting, but the target minimum service period for the equipment is 2 months, a 2-point manifold arrangement can be utilised with a two month time setting.

\* All perma STAR VARIO installation kits are compatible with perma STAR VARIO BLUETOOTH® and perma STAR CONTROL lubricators.

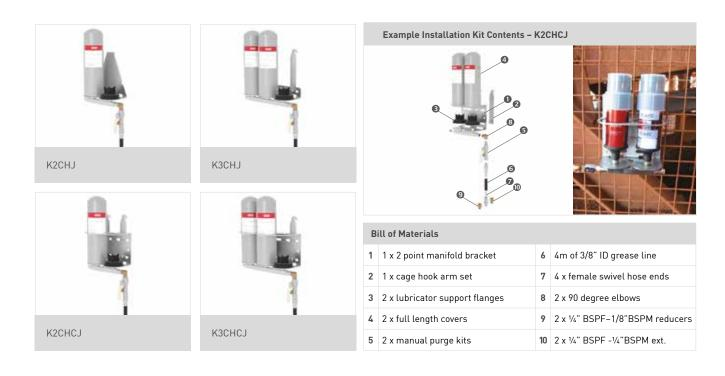
#### **Manifold Beam Mount**

Beam clamp options include 30mm and 65mm sizes, as indicated by the 3rd and 4th digits of the product part number – 30 for 30mm clamps and 65 for 65mm clamps. The inclusion of a C in the part number indicates a heavy duty C-section brackets and the inclusion of a J indicates that the bracket is a manifold design ( J = joined ).



# Manifold Cage Mount

Cage mount options are suited to square cage mesh down to a size of 25mm x 25mm. The inclusion of a C in the part number indicates a heavy duty C-section brackets and the inclusion of a J indicates that the bracket is a manifold design (J = joined)



# perma STAR VARIO Installation Kits\*

Direct mount and rail mount kits



#### Direct mount

Where there is safe access to the lubrication point while plant is operating, direct mounting should be considered. Direct mounting presents maximum grease pressure to the lubrication point and is the lowest cost form of installation. Direct mounting should not be implemented where doing so presents a safety compromise or where the risk of damage to the lubrication system is increased due to the likelihood of accidental knocks or impact from process material.

#### Rail mount

Rail mount installation kits utilise u-bolts for attachment to round rails with the size range of 30 to 50mm diameter. Rail mount installation kits should only be used on intermediate rails and must not be installed at locations where the bracket will interfere with access and function of hand rails.

\* All perma STAR VARIO installation kits are compatible with perma STAR VARIO BLUETOOTH® and perma STAR CONTROL lubricators.

#### **Rail Mount Installation Kits**

The range of Rail mount kits includes options for 1, 2, 3 or 4 points. Rail mount brackets are secured using U-bolts which are suited to round rails with outer diameters between 30 and 50mm. The rail mount design is indicated by RR as the 3rd and 4th digits of the product part number.













Bill of Materials				
1	1 x 1 point rail bracket	5	2m of 3/8" ID grease line	
2	1 x lubricator support flanges	6	2 x female swivel hose ends	
3	1 x manual purge kits	7	1 x 1/4" BSPF-1/8"BSPM reducers	
4	1 x full length cover	8	1 x 1/4" BSPF -1/4"BSPM extension	

#### **Direct Mount Installation Kits**

Direct mount kits are for single point installations and include a full length cover, cover clip, stainless steel support disc with  $\frac{1}{4}$ " BSP socket, a manual purge kit and various adaptors. The combination of the cover, cover clip and stainless steel disc provides protection from contamination build-up on the lubricator.

Customised direct mount installation kits, including different reducer and elbow fitting combinations, are available upon request.







В	ill of Materials			
1	1 x full length cover			
2 1 x support flange 1/4" BSP				
3	1 x stainless steel disc & cover clip			
4	1 x manual purge kit			
5	1 x stainless steel reducer 1/4"			
J	BSPF to 1/8" BSPM			



	Bill of Materials					
1 1 x full length cover						
	2	1 x support flange 1/4" BSP				
	3	1 x stainless steel disc & cover clip				
	4	1 x manual purge kit				
	5	1 x elbow 45° 1/4" BSP				
	6	1 x stainless steel reducer 1/4"				
		BSPF to 1/8" BSPM				

## perma STAR VARIO Installation Kits\*

Standard Duty - 500cm³



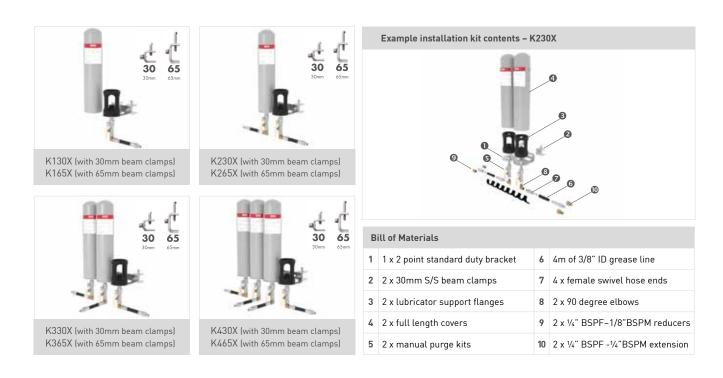
Standard Duty installation kits are highly versatile and can be adapted for attachment to beam sections or square mesh safety cages. The brackets included in Standard Duty kits are fabricated in Australia from stainless steel.

Standard Duty kits include lubricator covers and manual purge kits for each lubrication point along with a range of commonly required fittings, push-lock swivel hose ends and high quality Ryco brand hose with 3/8" internal diameter.

\* All perma STAR VARIO installation kits are compatible with perma STAR VARIO BLUETOOTH® and perma STAR CONTROL lubricators.


#### **Standard Duty Beam Mount**

The range of Standard Duty kits with beam clamps includes options for 1, 2, 3 or 4 points. Beam clamp options include 30mm and 65mm sizes, as indicated by the 3rd and 4th digits of the product part number – 30 for 30mm clamps and 65 for 65mm clamps.



#### **Standard Duty Cage Mount**

The range of Standard Duty installation kits with cage hooks are suited to square cage down to a mesh size of 25 x 25mm. Installation kits are available for 1, 2, 3 or 4 points as summarised below. CH as the 3rd and 4th digits of the product part number indicates the inclusion of cage hook.



## perma STAR VARIO Installation Kits\*

Heavy Duty - 500cm<sup>3</sup>



Heavy Duty installation kits have been specifically designed for use in operational areas which are subject to regular wash down and water impact, such as the conditions found in coal handling preparation plants. The installation kits are highly versatile and can be adapted for attachment to beam sections and square mesh safety cages. The bracket systems included in Heavy Duty installation kits are fabricated in Australia from stainless steel.

Heavy Duty installation kits include lubricator covers and manual purge kits for each lubrication point along with a range of commonly required fittings, push-lock swivel hose ends and high quality Ryco brand hose with 3/8" internal diameter.

\* All perma STAR VARIO installation kits are compatible with perma STAR VARIO BLUETOOTH® and perma STAR CONTROL lubricators.

#### **Heavy Duty Beam Mount**

The range of Heavy Duty kits with beam clamps includes options for 1, 2, 3 or 4 points. Beam clamp options include 30mm and 65mm sizes, as indicated by the 3rd and 4th digits of the product part number - 30 for 30mm clamps and 65 for 65mm clamps.













Bill of Materials					
1	1 x 2 point heavy duty bracket	6	4m of 3/8" ID grease line		
2	2 x 30mm S/S beam clamps	7	4 x female swivel hose ends		
3	2 x lubricator support flanges	8	2 x 90 degree elbows		
4	2 x full length covers	9	2 x 1/4" BSPF-1/8"BSPM reducers		
5	2 x manual purge kits	10	2 x 1/4" BSPF -1/4"BSPM extension		

#### **Heavy Duty Cage Mount**

The range of Heavy Duty installation kits with cage hooks are suited to square cage down to a mesh size of 25 x 25mm. Installation kits are available for 1, 2, 3 or 4 points as summarised below. **CH** as the 3rd and 4th digits of the product part number indicates the inclusion of cage hook.












В	Bill of Materials					
1	1 x 2 point heavy duty bracket	6	4m of 3/8" ID grease line			
2	1 x cage hook arm set	7	4 x female swivel hose ends			
3	2 x lubricator support flanges	8	2 x 90 degree elbows			
4	2 x full length covers	9	2 x 1/4" BSPF-1/8"BSPM reducers			
5	2 x manual purge kits	10	2 x 1/4" BSPF -1/4"BSPM extension			

## perma ULTRA Installation Kits

Heavy duty and easy installation



The perma ULTRA must be remote mounted, providing the opportunity to install the system at a safe and easy to access location. Installation kits include pre-assembled hose and a range of easy to use attachment options. Installation kit part numbers indicate the length of the pre-assembled hose in meters. Care should be taken to order kits with suitable hose lengths because in-field adjustment is not practical.

#### Beam mount installation kits



Part number	Hose length, mtr
KU165-1M-90HP-06	1
KU165-2M-90HP-06	2
KU165-3M-90HP-06	3
KU165-4M-90HP-06	4
KU165-5M-90HP-06	5
KU165-10M-90HP-06	10

	Bill of Materials		
1	1 x Bracket 1-point	6	1 x T-piece with grease nipple
2	2 x Beam clamps 65mm SS	7	1 x Pre-assembled hose 9/16"JIC F swivel
3	1 x Full length cover	8	1 x Elbow 90° 9/16"JIC M to 1/4" BSP M SS
4	1 x 1/4"BSP M nipple SS	9	1 x Reducer 1/4"BSP F to 1/8"BSP M SS
5	2 x 1/4"BSP M to 9/16 JIC M nipple		

### Cage mount installation kits



Part number	Hose length, mtr
KU1CH-1M-90HP-06	1
KU1CH-2M-90HP-06	2
KU1CH-3M-90HP-06	3
KU1CH-4M-90HP-06	4
KU1CH-5M-90HP-06	5
KU1CH-10M-90HP-06	10

	Bill of Materials		
1	1 x Bracket 1-point	6	1 x T-piece with grease nipple
2	1 x Cage hook arm set	7	1 x Pre-assembled hose 9/16"JIC F swivel
3	1 x Full length cover	8	1 x Elbow 90° 9/16"JIC M to 1/4" BSP M SS
4	1 x 1/4"BSP M nipple SS	9	1 x Reducer 1/4"BSP F to 1/8"BSP M SS
5	2 x 1/4"BSP M to 9/16 JIC M nipple		

#### Rail mount installation kits

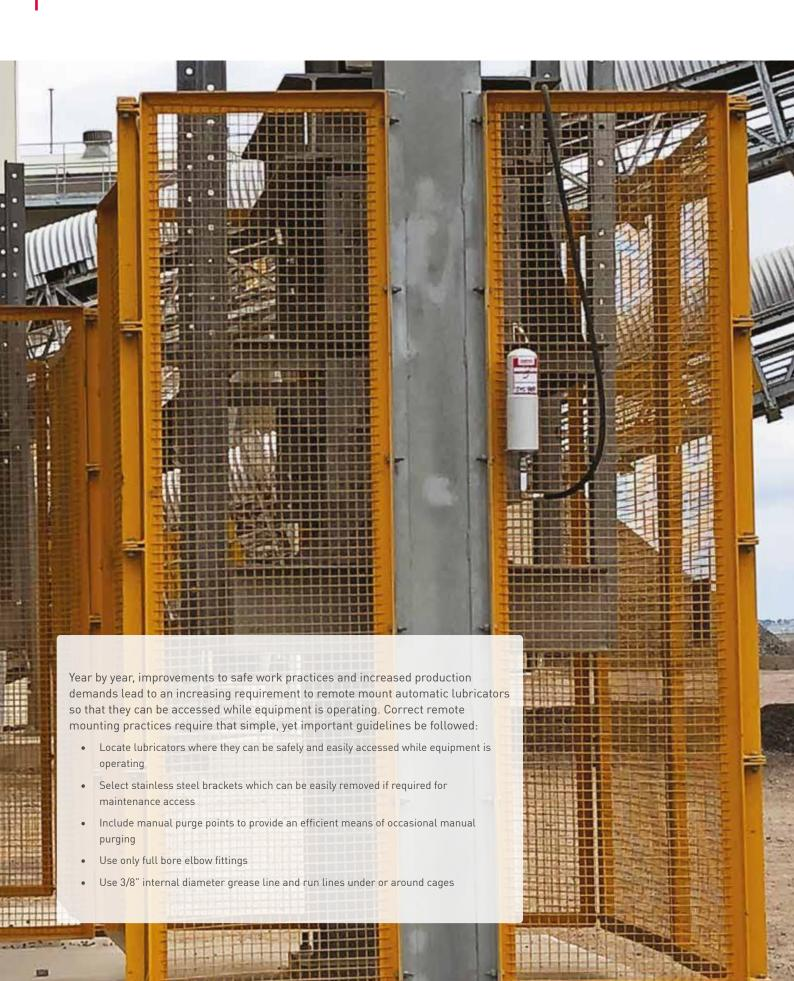


Part number	Hose length, mtr
KU1RR-1M-90HP-06	1
KU1RR-2M-90HP-06	2
KU1RR-3M-90HP-06	3
KU1RR-4M-90HP-06	4
KU1RR-5M-90HP-06	5
KU1RR-10M-90HP-06	10

	Bill of Materials				
1	1 x Bracket 1-point	6	1 x T-piece with grease nipple		
2	2 x U-Bolts	7	1 x Pre-assembled hose 9/16"JIC F swivel		
3	1 x Full length cover	8	1 x Elbow 90° 9/16"JIC M to 1/4" BSP M SS		
4	1 x 1/4"BSP M nipple SS	9	1 x Reducer 1/4"BSP F to 1/8"BSP M SS		
5	2 x 1/4"BSP M to 9/16 JIC M nipple				

## Remote Installations

General guidelines for remote installations



#### Remote installation decision making

For many lubrication points it is advantageous to remote mount lubricators at locations which are safe to access while machinery is operating. The questions in the table below can be used to help quide remote mounting decisions. An answer of "yes" to any of the questions indicates that remote mounting is likely to be required.

Question	Answer
1. Is it necessary to remove protective guards or safety cages to access the lubrication point?	Yes – remote mount No – direct mount
2. Is it difficult or unsafe to access the lubrication point while equipment is running?	Yes – remote mount No – direct mount
3. Is the lubrication point subject to severe vibration or high temperatures which may damage the lubricator?	Yes – remote mount No – direct mount
4.Is it necessary to get permits to access lubrication points such as those in confined spaces or located at heights?	Yes – remote mount No – direct mount
5. Is the lubrication point exposed to excessive amounts of water, process materials or impact from solid material?	Yes – remote mount No – direct mount



- Select grease line with 3/8" internal diameter
- Restrict the maximum grease line to a length of 5 meters\*\*
- Select full bore hose end fittings and elbows
- Select stainless steel bracket and locate at a safe point of access
- Route grease lines under or around cage mesh, not through
- Prime grease lines and fittings
- Test the grease delivery path to the lubrication point after priming to ensure that back pressure is not excessive

#### General guidelines for remote installations

Remote installation kits are designed to be simple to install. The minimum tools required to complete a typical installation include: 2 x shifters, 5/16" Allen key, hose cutters and grease gun.

The following installation tips should be followed:

- 1. Use a grease gun to test that lubrication points can receive grease freely. Use this opportunity to pre-grease the points if practical to do so. Do not use a powered grease gun because it will not be possible to detect high back pressure.
- 2. Identify a suitable bracket mounting position which is safe to access for lubricator servicing:
  - Ensure that there is space above the lubricators for covers to be removed.
  - · Avoid interference with inspection hatches, frequently removed guards and emergency stop cords.
- 3. Plan grease line routes carefully:
  - Run grease lines under, over or around cages. Not through.
  - Secure and protect grease lines using cable ties and spiral wrap.
- 4. Apply grease to hose end barbs for easy fitting. Cold hose may need to be warmed. Push the hose on using two hands with a firm downwards motion.
- 5. Fill grease lines with fresh grease.
- 6. Where the threat of corrosion is high, use Denso wrap to protect hose ends.
- 7. Use a thread locking and sealing product to ensure that fittings are secure and to prevent oil weep.

This is a guide. Limits depend on variables such as line ID, grease type, temperature and the resistance of the lubrication point itself. Contact your perma supplier for futher information.

## Common Equipment & Applications

Slurry pumps



#### Lubrication assessment criteria

For slurry pump lubrication the following factors are generally assessed in order to develop the lubrication solution:

- Pump manufacturer's recommendations
- Seal types
- Bearing types, grease entry points and grease migration directions
- Characteristics of proposed lubricant
- Typical bearing operating temperatures

- Duty cycle
- Historical lubrication practices
- Desired service schedule
- Operating conditions
- Wash down procedures
- Requirements for safe access

#### Installation examples



Application Labyrinth seals and mechanical seal

Lubricator perma FLEX125 Installation kit Direct mount



Application Labyrinth seals and gland seal Lubricator perma STAR VARIO 250cm<sup>3</sup>

K365C Installation kit



**Application** Sump pump

perma STAR VARIO 250cm³ Lubricator

Installation kit K230C



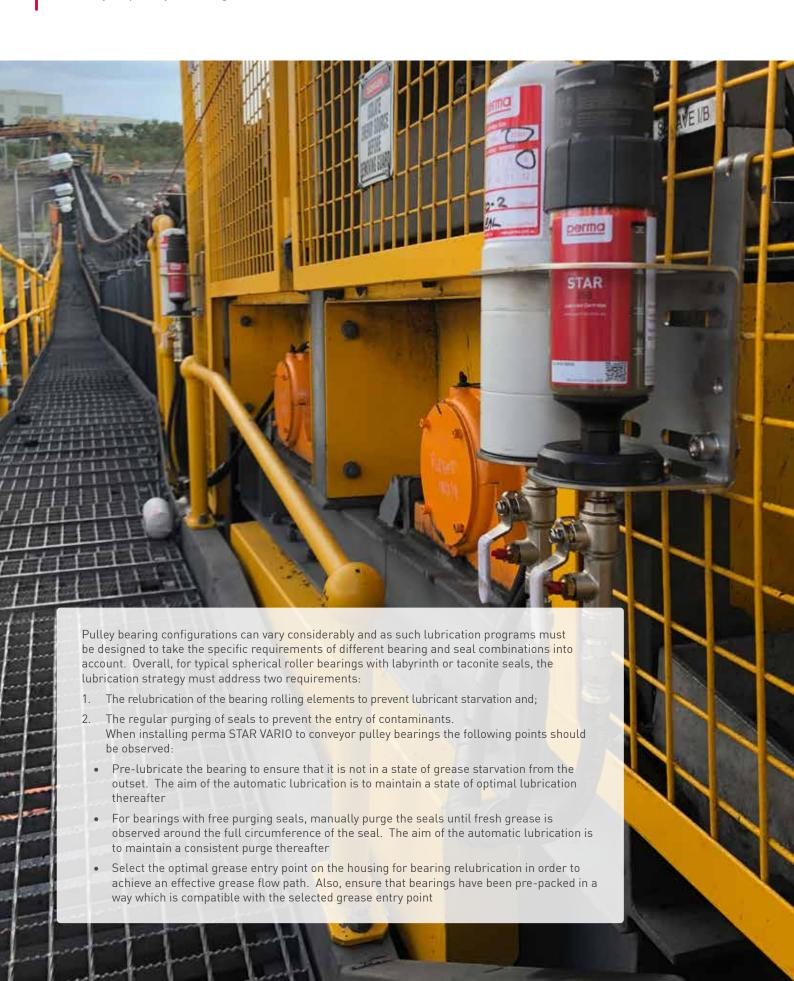
Application Labyrinth seals

perma STAR VARIO 500cm³ Lubricator

Installation kit K265CX

## Common Equipment & Applications

Conveyor pulley bearings



#### Lubrication assessment criteria

For conveyor pulley bearing lubrication the following factors are generally assessed in order to develop the lubrication solution:

- Bearing types & speeds
- Seal types
- Location of grease entry points on bearing housings
- Characteristics of proposed lubricant

- Operating conditions
- Historical lubrication practices
- Requirements for safe access
- Desired service schedule

#### Installation examples



Application Conveyor pulley bearing and seal

Lubricator perma FLEX125
Installation kit Direct mount



**Application** Conveyor pulley bearing and seal **Lubricator** perma STAR VARIO 250cm<sup>3</sup>

Installation kit K330



Application Conveyor pulley bearing and seal Lubricator perma STAR VARIO 250cm³
Installation kit K2CH



Application Conveyor pulley bearings and seals
Lubricator perma STAR VARIO 500cm³

Installation kit K265CX

## Common Equipment & Applications

Electric Motors



#### Lubrication assessment criteria

For electric motor lubrication the following factors are generally assessed in order to develop the lubrication solution:

- Motor manufacturer's recommendations
- Motor speed
- Grease trap / escape port design, access and condition
- Bearing types

- Characteristics of proposed lubricant
- Historical lubrication practices
- Duty cycle
- Motor orientation (vertical or horizontal)

#### Installation examples



Application Electric motor Lubricator perma FLEX125 Installation kit Direct mount



Application Electric motor Lubricator perma STAR VARIO 120cm<sup>3</sup> Installation kit Direct mount



**Application** Electric motor perma STAR VARIO 250cm³ Lubricator

Installation kit K230C



**Application** Electric motor Lubricator perma STAR VARIO 250cm³ Installation kit Direct mount

## Common Equipment & Applications

Fans



#### Lubrication assessment criteria

For fan lubrication the following factors are generally assessed in order to develop the lubrication solution:

- Bearing types & speeds
- Seal types
- Grease entry points and grease migration directions
- Typical bearing operating temperatures
- Characteristics of proposed lubricant

- Historical lubrication practices
- Operating conditions
- Requirements for safe access
- Desired service schedule

#### Installation examples



Application Fan support bearings Lubricator perma FLEX125 Installation kit Direct mount



Application Fan support bearings Lubricator perma STAR VARIO 120cm<sup>3</sup> Installation kit Direct mount



Application Fan support bearings perma STAR VARIO 250cm³ Lubricator Installation kit K230



**Application** Fan support bearings Lubricator perma STAR VARIO 250cm³ Installation kit K330

## Accessories

The correct accessories for your mounting solution



#### Adaptors, elbows, extensions, grease lines & general fittings


perma STAR VARIO lubricators have a 1/4 " BSP male thread at the grease outlet. Where reducers, elbows or extension are required to facilitate installation it is important to adhere to the following guidelines:

- When using reducing adaptors down to fine threads such as 6mm metric or 1/4" UNF select stainless steel to avoid breakage
- Minimise the number of elbow fittings
- Always select full bore elbows





Part #	Description	Pic.	Part #	Description	Pic.
2461/8	Straight adaptor brass 1/4" BSPP F – 1/8" BSPT M	1	92JSS	Elbow stainless steel 90 degree 1/4" BSPT M – 9/16" JIC M	-
2461/4	Straight adaptor brass 1/4" BSPP F – 1/8" BSPT M	2	921/8JSS	Elbow stainless steel 90 degree 1/8" BSPT M – 9/16" JIC M	-
2461/4UNFSS	Straight adaptor stainless steel 1/4" BSPP F – 1/4" UNF M	3	92	Elbow brass 90 degree 1/4" BSPP F – 1/4" BSPT M	11
2466SS	Straight adaptor stainless steel 1/4" BSPP F – M6x1.0 M	4	1216SS	Elbow brass 45 degree 1/4" BSPP F – M6x1.0 M	-
2468	Straight adaptor brass 1/4" BSPP F – M8x1.0 M	5	1211/8	Elbow brass 45 degree 1/4" BSPP F – 1/8" BSPT M	-
2468SS	Straight adaptor stainless steel 1/4" BSPP F – M8x1.0M	6	1211/4	Elbow brass 45 degree 1/4" BSPP F – 1/4" BSPT M	12
24610	Straight adaptor brass 1/4" BSPP F - M10x1.0 M	7	52740	Extension brass 40mm 1/4" BSPP F – 1/4" BSPT M	-
24610SS	Straight adaptor stainless steel 1/4" BSPP F - M10x1.0M	8	5270501/8	Extension brass 50mm 1/4" BSPP F – 1/8" BSPT M	-
88HDJ	Hose end swivel 3/8" hose to 1/4" BSP M	9	52750M6SS	Extension stainless steel 50mm 1/4" BSPP F – M6x1.0 M	13
90HD	Hose baryon fibre reinforced internal diameter 3/8"	-	52785	Extension brass 85mm 1/4" BSPP F – 1/4" BSPT M	-
708V	Manual greasing kit 1/4" BSP	14	527125	Extension brass 125mm 1/4" BSPP F – 1/4" BSPT M	-
HDC250	Full length cover heavy duty for L250 STAR VARIO	10	A620P	Support flange 1/4" BSP	15



#### Stainless steel brackets and attachment options

The range of stainless steel brackets and attachment options included in remote installation kits can be purchased as separate components. Brackets are available bare or complete with A620P support flanges. The A620P reinforces perma STAR VARIO lubricators to protect against accidental breakage. The table below includes bare brackets and brackets with A620P's. Note that Heavy Duty C-Section brackets always include A620P's and full length covers. With the exception of Heavy Duty brackets, only bare brackets are pictured below.

Part # (bare)	Description	Pic.	Part # (with A620P)	Compatible attachment options	
BC30	Beam clamp 30mm	Α	-	This is an attachment option	
BC65	Beam clamp 65mm	В	-	This is an attachment option	
CH-ARMS	AS Cage hanger twin arm set		-	This is an attachment option	
MB01	Standard duty 1 point bracket	1	MB01A620P	Select from BC30 or BC65	
MB02	Standard duty 2 points bracket	2	MB02A620P	Select from BC30 or BC65	
MB03	Standard duty 3 points bracket	3	MB03A620P	Select from BC30 or BC65	
MB04	Standard duty 4 points bracket	4	MB04A620P	Select from BC30 or BC65	
-	Heavy duty C-section 1 point bracket	5	MB01C	Select from BC30 or BC65 or CH-ARMS	
-	Heavy duty C-section 2 points bracket	6	MB02C	Select from BC30 or BC65 or CH-ARMS	
-	Heavy duty C-section 3 points bracket	7	MB03C	Select from BC30 or BC65 or CH-ARMS	
-	Heavy duty C-section 4 points bracket	8	MB04C	Select from BC30 or BC65 or CH-ARMS	
CH01	Cage hanger 1 point bracket	9	CH01A620P	Cage hooks supplied with bracket	
CH02	Cage hanger 2 points bracket	10	CH02A620P	Cage hooks supplied with bracket	
CH03	Cage hanger 3 points bracket	11	CH03A620P	Cage hooks supplied with bracket	
CH04	Cage hanger 4 points bracket	12	CH04A620P	Cage hooks supplied with bracket	
MB01R	Rail mount 1 point bracket		MB01RA620P	U-bolts supplied with bracket	
MB02R	802R Rail mount 2 points bracket		MB02RA620P	U-bolts supplied with bracket	
MB03R	Rail mount 3 points bracket		MB03RA620P	U-bolts supplied with bracket	
MB04R	Rail mount 4 points bracket	16	MB04RA620P	U-bolts supplied with bracket	
B C	2 6		10 11	14	
5	4 8		12	16	

#### Pre-assembled and pre-filled lubricator grease lines

Pre-assembled, pre-filled grease lines are supplied ready to use. They save time, ensure against the accidental inclusion of contaminants when making grease lines on site and remove the need for laborious manual filling. The range of grease lines from perma come in pre-set lengths.

- → 3/8" internal diameter with single, synthetic fibre braid.
- → Full bore female swivel, push-lock fittings at each end of hose for convenient fitting with adaptors to 1/4" BSP male
- → Minimum burst pressure = 84 bar
- → Complies with FRAS AS2660
- → Minimum bend radius 76mm

Line Length	0.5m	0.75m	1.0m	1.5m	2.0m	2.5m	3.0m
Generic Part #	PSFXXX90HD0.5	PSFXXX90HD.75	PSFXXX90HD1.0	PSFXXX90HD1.5	PSFXXX90HD2.0	PSFXXX90HD2.5	PSFXXX90HD3.0

The table above provides generic part numbers for different length hose assemblies. The first 6 digits of each part number identifies the grease type. Specific part numbers for preferred grease types are created by replacing the first six digits of the generic part number with the relevant perma lubricant code.

For example, a pre-assembled grease line with a length of 1.5 meters which is filled with Castrol Spheerol LX EP2 grease:

- → Generic part number for 1.5 meter line is PSFXXX90HD1.5
- → 6 digit reference code for Castrol Spheerol LX EP2 grease is PSF826
- → Hence, part number for required line is PSF82690HD1.5

#### Chain lubrication accessories

Part #	Description	Pic.	Part #	Description	Pic.
A400	Brush 20cm round 1/4 " BSP for oil	1	A810	Throttle one-way valve 1/4 " BSP for oil	5
A410*	Brush 3 x 4cm rectangular 1/4 " BSP for oil	2	A100	Metal bracket standard duty	6
A411*	Brush 3 x 6cm rectangular 1/4 " BSP for oil	3	A105	Universal plastic bracket	7
A412*	Brush 3 x 10cm rectangular 1/4 " BSP for oil	4	A150	T-piece bracket with 1/4 " BSP insert	8



## Fittings Cases

Part numbers and case contents



FCGEN220 - Includes the most commonly used fittings for STAR VARIO users				
Part #	Count	Description		
A620P	20	Support flange suits STAR 1/4" BSPT M		
708V	10	Manual greasing kit 1/4" BSP		
88HDJ	20	Hose end swivel 3/8" hose to 1/4" BSP M		
92	20	Elbow brass 90 degree 1/4" BSPP F – 1/4" BSPT M		
1211/4	20	Elbow brass 45 degree 1/4" BSPP F – 1/4" BSPT M		
2461/8	30	Straight adaptor brass 1/4" BSPP F – 1/8" BSPT M		
527501/8	20	Extension brass 50mm 1/4" BSPP F – 1/8" BSPT M		
52750M6SS	20	Extension stainless steel 50mm 1/4" BSPP F – M6x1.0 M		
2466SS	30	Straight adaptor stainless steel 1/4" BSPP F – M6x1.0 M		
2461/4UNFSS-C	30	Straight adaptor stainless steel 1/4" BSPP F – 1/4" UNF M		

FCBSP240 - Primarily brass BSP fittings plus stainless reducers to M6X1.0 and 1/4"UNF				
Part #	Count	Description		
2461/4	30	Straight adaptor brass 1/4 " BSPP F – 1/4 " BSPT M		
2461/8	30	Straight adaptor brass 1/4 " BSPP F – 1/8 " BSPT M		
92	40	Elbow brass 90 degree 1/4 " BSPP F – 1/4 " BSPT M		
1211/4	40	Elbow brass 45 degree 1/4 " BSPP F – 1/4 " BSPT M		
1211/8	20	Elbow brass 45 degree 1/4 " BSPP F – 1/8 " BSPT M		
527501/8	15	Extension brass 50mm 1/4 " BSPP F – 1/8 " BSPT M		
52740	15	Extension brass 40mm 1/4 " BSPP F – 1/4 " BSPT M		
52750M6SS	10	Extension stainless steel 50mm 1/4 " BSPP F – M6x1.0 M		
2466SS	20	Straight adaptor stainless steel 1/4 " BSPP F – M6x1.0 M		
2461/4UNFSS	20	Straight adaptor stainless steel 1/4 " BSPP F – 1/4 " UNF M		

FCMETRIC230 - Primarily adaptors from metric to 1/4"BSPP F plus BSP elbows and reducers				
Part #	Count	Description		
2466SS	30	Straight adaptor stainless steel 1/4 " BSPP F – M6x1.0 M		
1216SS	20	Elbow brass 45 degree 1/4 " BSPP F – M6x1.0 M		
52750M6SS	15	Extension stainless steel 50mm 1/4 " BSPP F – M6x1.0 M		
2468	25	Straight adaptor brass 1/4 " BSPP F - M8x1.0 M		
2468X1.25	20	Straight adaptor brass 1/4 " BSPP F - M8x1.25 M		
24610	20	Straight adaptor brass 1/4 " BSPP F - M10x1.0 M		
246810X1.25	20	Straight adaptor brass 1/4 " BSPP F - M10x1.25 M		
246810X1.5	20	Straight adaptor brass 1/4 " BSPP F - M10x1.5 M		
52740	20	Extension brass 40mm 1/4 " BSPP F – 1/4 " BSPT M		
92	40	Elbow brass 90 degree 1/4 " BSPP F – 1/4 " BSPT M		

FCSS250 - Includes a range of stainless steel fittings					
Part #	Count	Description			
2466SS	20	Straight adaptor stainless steel 1/4" BSPP F – M6x1.0 M			
1216SS	20	Elbow stainless steel 45 degree 1/4" BSPP F – M6x1.0 M			
52750M6SS	10	Extension stainless steel 50mm 1/4" BSPP F – M6x1.0 M			
2468SS	20	Straight adaptor stainless steel 1/4 " BSPP F – M8x1.0 M			
24610SS	20	Straight adaptor stainless steel 1/4 " BSPP F – M10x1.0 M			
2461/4UNFSS	30	Straight adaptor stainless steel 1/4" BSPP F – 1/4" UNF M			
2461/8SS	20	Straight adaptor stainless steel 1/4" BSPP F – 1/8" BSPT M			
48SS	30	Grease nipple stainless steel 1/4" BSPT M			
280SS	40	Nipple 1/4" BSPT M - 1/4" BSPT M			
26SS	40	Socket round 1/4" BSP			

## perma LUBRICANTS

The correct lubricant for a longer service life



#### **Custom fill lubricants**

HTL perma Australia Pty Ltd is equipped with lubricator filling machines from Germany and has the capability to custom fill lubricators with any suitable grease or oil.

The demand for custom filled lubricants is increasing. Typical reasons for choosing custom filled lubricants are:

- Where lubricant rationalisation programs have been implemented and it is preferred that the lubricants in automatic lubricators conform to the rationalisation decisions
- Where certain applications demand specialty lubricants
- Where the mixing of different lubricants presents a real risk of incompatibility problems
- Where specific lubricants are required in order to satisfy warranty requirements
- Where specific lubricant brands must be used in order to adhere to contractual obligations

<ul><li>→ perma code</li><li>→ Description</li></ul>	NLGI class	Thickener	Base oil	Operating temperature (°C.)	Viscosity at +40°c	Roller bearings	Sliding bearings Guides	Linear guides	Open gears Gear racks	Spindles	Shaft seals (1)	Chains
GREASE												
SF01 Multipurpose grease	2	Li / Ca	Mineral oil	-30 to +130	220	1	1	✓	-	✓	1	-
PSF721 Multipurpose blue grease	2	Li / Ca	Mineral oil	-30 to +130	220	1	1	✓	-	1	✓	-
SF02 Extreme pressure grease	2	Li + MoS2	Mineral oil	-30 to +120	105	-	✓	-	1	-	_	-
SF10 Food grade grease	1	Al-Com,	PAO	-45 to +120	150	1	1	✓	1	-	_	_
OIL												
S014 High temperature chain oil	Oil	-	PAO + Ester	-20 to +250	320	-	-	-	-	-	-	1
<b>S032</b> Multipurpose oil	Oil	-	Mineral oil	-5 to +100	100	-	1	-	1	1	-	1
<b>S070</b> Food grade oil	Oil	-	PAO + Ester	-30 to +120	220	-	1	-	1	1	-	1

#### Grease pumpability

The pumpability of grease depends on a range of factors, the most influential being the grease type, temperature and the internal dimensions of delivery lines and fittings.

Grease type - The lower the NLGI rating the easier grease is to pump. NLGI 2 greases are easier to pump than NLGI 3 greases and so on. Grease thickener type, base fluid viscosity and manufacturing methods also have an effect on grease pumpability.

Temperature - Grease is easier to pump in warmer environments than in cold environments. However, the relationship between pumpability and temperature is not linear, so as temperature drops it is difficult to predict the point at which grease will become substantially more difficult to pump.

Grease line dimensions and fittings - The nature of grease flow through lines and fittings is different to that of liquid lubricants such that pressure drops cannot be calculated on the basis of "pipe friction loss" style calculations. In general it is best to minimise grease line length, use generous sized grease line (perma recommends 3/8" ID) and eliminate restrictive elbow fittings.

# Notes



HTL perma Australia Pty Ltd 150 Highbury Road Burwood, VIC 3125 AUSTRALIA

+61 3 9273 7700 technical@perma.com.au www.perma.com.au